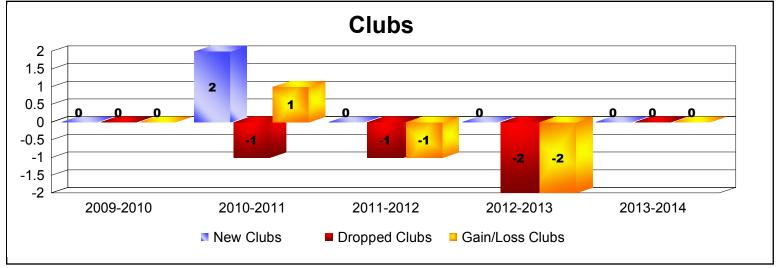
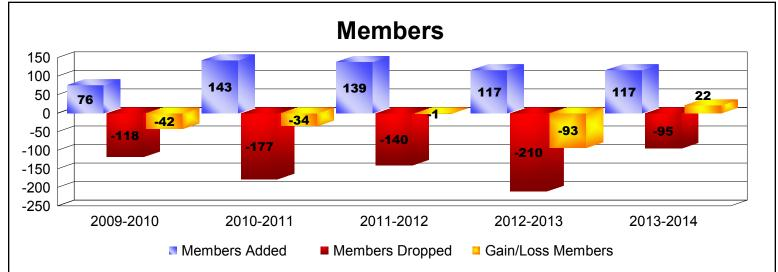
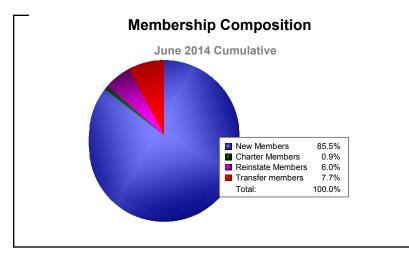
District 14 N

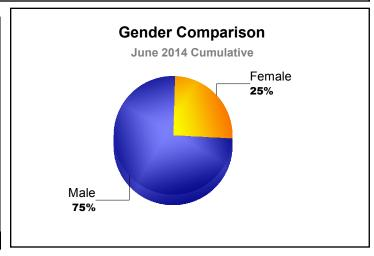
As of June 2014 Cumulative

Year	New Clubs	Dropped Clubs	Gain/ Loss Clubs	New Members	Charter Members	Reinstate Members	Transfer Members	Total Member Added	Total Members Dropped	Gain/ Loss Members
2009-2010	0	0	0	69	0	5	2	76	-118	-42
2010-2011	2	-1	1	84	47	7	5	143	-177	-34
2011-2012	0	-1	-1	77	46	8	8	139	-140	-1
2012-2013	0	-2	-2	106	0	7	4	117	-210	-93
2013-2014	0	0	0	100	1	7	9	117	-95	22
Average	0	-1	0	87	19	7	6	118	-148	-30









MBR0065 Page 1 of 1 9/2/2014 12:32:08PM